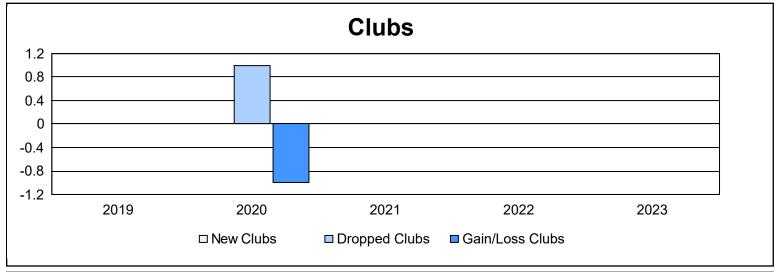
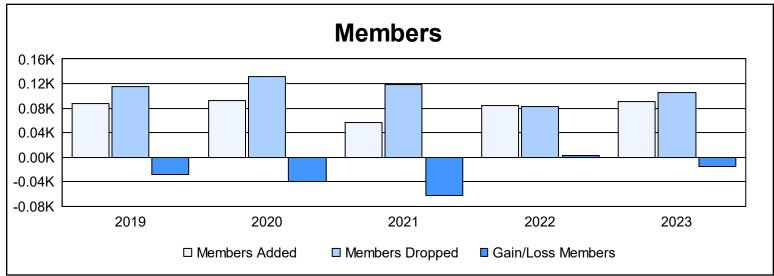
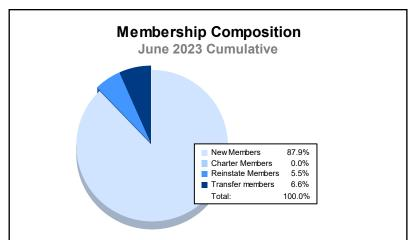
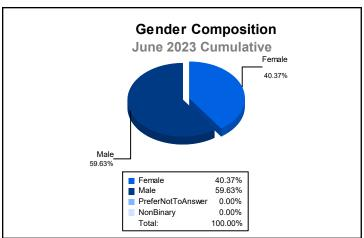
District 6 W As of June 2023 Cumulative

Year	New Clubs	Dropped Clubs	Gain/ Loss Clubs	New Members	Charter Members	Reinstate Members	Transfer Members	Total Member Added	Total Members Dropped	Gain/ Loss Members
2018-2019	0	0	0	72	0	10	5	87	115	-28
2019-2020	0	1	-1	80	0	8	5	93	132	-39
2020-2021	0	0	0	50	0	4	2	56	119	-63
2021-2022	0	0	0	76	0	4	4	84	82	2
2022-2023	0	0	0	80	0	5	6	91	106	-15
Average	0	0	0	72	0	6	4	82	111	-29









MBR0065 Page 2 of 2 5/10/2024 0:27:27PM